

# At the department store

1 Look at the code and complete the words.

Read the numbers first!



3-● 5-♥ 5-♦ 5-♥ 4-♥

a <u>cotton</u> T-shirt







a \_\_\_\_\_ jumper

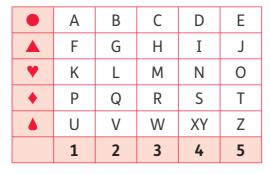


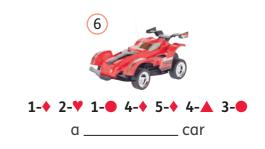
















a \_\_\_\_\_ bottle











3-♦ 1-▲ 2-● 2-● 5-● 3-♦

- 2 Cover and play *Point and spell*. Check with your friend.
- **3** Complete the table. Ask and answer. Write four sentences about your friend.

I'm wearing	My friend is wearing

How do you spell this?

w-o-o-l j-u-m-p-e-r

What are you wearing?

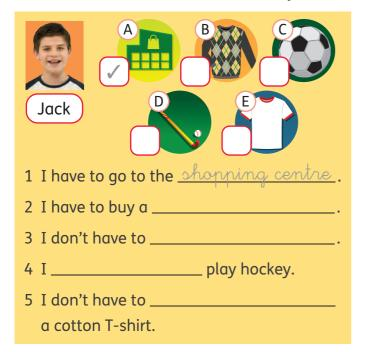


I'm wearing a leather belt.



Write sentences describing the things in your pencil case, e.g. <i>I've got a wooden pencil</i> .

1 1 20 192 Listen and tick \( \sqrt{} \) or cross \( X \). Complete the list of things that Jack and Lisa have to do.





2 Think What are the grammar rules? Tick \( \strict{\chi}. \)

	I / You / We / They	He / She	Affirmative	Negative
have to	<b>√</b>		<b>√</b>	
don't have to				
has to				
doesn't have to				

- 3 Write about things you and your friend have to and don't have to do today.
  - 1 ✓ We have to go to school today.

    2 ✓ We
  - 3 ✓ My friend \_\_\_\_\_\_
  - 4 X My friend \_\_\_\_\_\_.

  - 6 **X**I
- 4 Speak and guess with your friend. Use Activity 1 to help you.

She doesn't have to go to school.

That's Lisa!

#### 1 (1) 95 Listen and write the correct words.

1 She <u>has to</u> play the guitar.

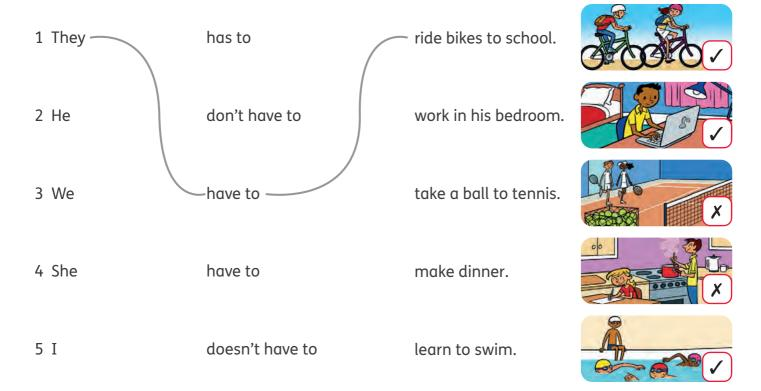
2 They \_\_\_\_\_ take a ball to school. 5 I \_\_\_\_\_ do homework today.

3 He \_\_\_\_\_ eat his lunch.

6 He \_\_\_\_\_ go running after school.

4 We \_\_\_\_\_ make a cake for Grandma.

#### 2 Match the words to talk about the pictures.



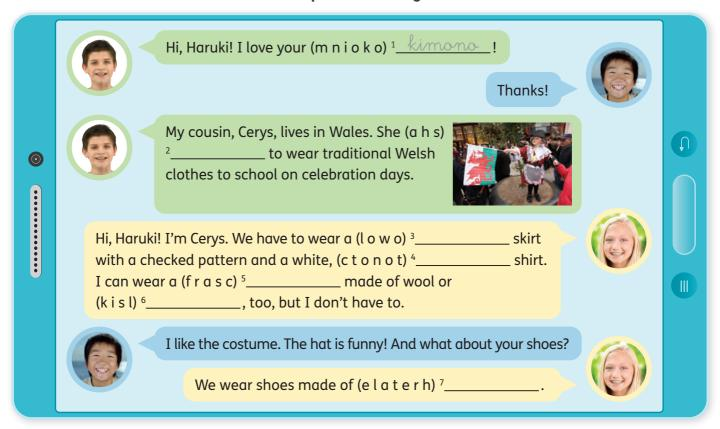
#### 3 What does your class have to do? Make some rules with your friend.

learn English tidy up wear a uniform clean the whiteboard make lunch take a tablet to school run to school eat hot food listen to the teacher

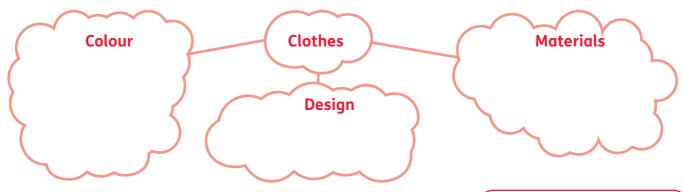


## Special clothes

1 Reorder the letters and make words to complete the dialogue.



2 Think of the clothes you wear for celebrations. Complete the mind map.



3 Write a description of the clothes you wear for celebrations. Use Activities 1 and 2 to help you.

For celebrations, I have to wear \_\_\_\_\_\_.

I don't have to \_\_\_\_\_\_.

I can \_\_\_\_\_.

I can't \_\_\_\_\_.

## Language in action!

### can for permission

I can wear bracelets at the weekend, but I can't wear them to school.

**I can** wear a swim hat for swimming, but I don't have to.



# The mountain

1 Read and complete Lisa and Alfie's review of the story.

rucksack whistle map <del>adventure</del> sailed fire blanket torch

The mountain is an 1\_adventure\_story. Lucy, Ben and their parents went on holiday. They 2\_\_\_\_\_\_ to an island.

They climbed a mountain, but then their dad got sick.





Mum had a 3\_\_\_\_\_ in her 4\_\_\_\_ for Dad. Ben made an emergency signal with the 5\_\_\_\_ and the 6\_\_\_\_ . Mountain Rescue had to rescue them.



My favourite part was when their mum made a <sup>7</sup>\_\_\_\_\_ with her glasses. Did you like it, Alfie?

Yes, I did. I've always got a <sup>8</sup>\_\_\_\_\_ in my rucksack when we go hiking.



2 What do you think about the story? Circle a word and complete your review. Learn to learn

OK \$\frac{1}{2}\$ good \$\frac{1}{2}\$ great \$\frac{1}{2}\$

I think this adventure story is \_\_\_\_\_\_.

My favourite character was \_\_\_\_\_\_.

My favourite part was when \_\_\_\_\_

3 Can you be creative to solve problems? Circle Yes or No. Write.


I can talk to my friends about my ideas. YES / NO
I can use things for other uses. YES / NO
I don't give up if my first idea doesn't work. YES / NO

Yes x 3 = great Yes x 2 = good Yes x 1 = OK


I can be creative to solve problems. I \_\_\_\_\_



#### 1 (1) 100 Listen and number the pictures.







#### 2 Answer the questions about the story.

I Did Edev See the livel: 100, 2100 000	the river? Yes, she did	Did Lucy see the river?	1
-----------------------------------------	-------------------------	-------------------------	---

- 2 Did Lucy get any wood? \_\_\_\_\_
- 3 Did Dad and Ben get any wood? \_\_\_\_\_
- 4 Did Ben hear a noise? \_\_\_\_\_
- 5 Did Mountain Rescue help the family? \_\_\_\_\_
- 6 Did Lucy and Ben's dad remember their adventure? \_\_\_\_\_

#### 3 Order the questions and write answers.

1	go / the / ? / Did / museum / you / to	Did you go to the museum?
		0 0
	No I didn't I went to the shanning	centre.

- 2 the / sports centre / you / to / ? / Did / go \_\_\_\_\_
- 3 basketball / you / Did / play / ?
- 4 you / Did / the / go / supermarket / ? / to \_\_\_\_\_
- 5 a / ? / you / wear / waterproof jacket / Did
- 6 TV / Did / ? / watch / you



## Let's recap and speak





Lesson 7 Integrated skills & Communication

1 (1) 101 Listen. Read and complete to make the new verses.

watch belt necklace ring earrings umbrella silver gold plastic leather spotty stripy checked flowery colourful shoes dress trousers sandals scarf skirt cap



## Did you go to the concert?

#### Chorus

Did you go to the concert? Yes, we did! Did you dance on the dance floor? Yes, we did! Did you see the singer? Yes, we did! Did you see what he wore? Yes, we did!

Twelve 1	bracelets on his left arm.
A black and white 2	on his left hand.
A 3	on a string around his neck.
He wasn't dressed like	•

#### Chorus

Red and white 4	on his feet.
A <sup>5</sup>	scarf around his head.
Green, plastic 6	
A wool <sup>7</sup>	<u> </u>
8	with his name in red.

#### **Chorus**

2  $\bigcirc$  Listen to the tongue twister and underline the  $\frac{d}{d}$  sounds, circle the  $\frac{t}{d}$ 

-

sounds and draw a box around the /Id/ sounds.

I visited an old man

Who lived in a tree.

I climbed up and helped him

To make some tea.







3 Write more words with the  $\frac{d}{t}$  and  $\frac{1}{t}$  sounds.

/d/	/t/	/ɪd/





1 Complete the questions and answer.













1 \_\_\_\_\_ She play with a wooden train?

2	Did _	look at a paper map?
3		she make a wool blanket?
4	Did _	make metal necklaces?
5		he have a cotton T-shirt?
6	Did _	win a leather prize?

		idn't.	Maye	d wil	<u>h</u>
a w	<u>oode</u>	n car.			

2 Write about the things you and your friends or family have to or don't have to do today.

1 / I ho	ive to
2 <b>X</b> I	
	/

3 (1) 106 What did Jane do last week? Listen and draw a line from the day to the correct picture. There is one example. Exam practice











1 Complete the table with different clothes.

Wool / Cotton	Leather	Waterproof	Man-made

2 Read the project checklist and tick ✓ for you. Learn to learn

Project checklist	Jack	Me
Choose a special kind of clothes.     Use the internet.     Use books and magazines.	<b>√</b>	
2 Find examples of different materials.	<b>√</b>	
3 Do my research.	<b>√</b>	
4 Write a report using my research.	<b>√</b>	

3 Write the research questions. Research and write the answers.

Write questions using Who ... ?, What ... ?, Why ... ?, When ... ? or Where ... ? Use the answers to write your report about the special kind of clothes.



1	What's it made of?	
3		
4		
5		
6		

4 Read the tips.

#### Spelling tip

- Be careful with words such as cotton and rubber. They've got a double consonant.
- Some words are two words joined together, e.g.
   wet + suit = wetsuit water + sports = watersports

#### **Grammar tip**

Pay attention when expressing obligation with have to:

A wetsuit has to fit you well.

Wetsuits have to keep you warm.

5 Write your project, using the order of questions in Activity 3 to guide you.

Title:	
Title: Author:	

- 6 Check and revise your work with your friend. Learn to learn
  - 1 Have you organized your project correctly?
  - 2 Have you used correct punctuation?
  - 3 Have you used correct grammar?
  - 4 Have you used correct spelling?
  - 5 Have you checked your facts?
- Think Read, tick 
   ✓ and colour.

#### 7 Present your project.



1100.0.,	 	

In Unit 5 I can	
say and write materials.	ask questions about the past.
use have to and don't have to.	use can for permission.
read and understand an adventure story	pronounce the /d/, /t/ and /ɪd/ sounds.
write a report about special clothes made from special materials.	

My effort in Unit 5: OK good great great

# A Roman town

**Lesson 1**Vocabulary &
Communication

1 Look and write. <a>101</a> 110 Listen and check. 2 Tick ✓ the things in your town.

amphitheatre roads public baths public toilets temple walls







<u>temple</u>







#### 3 Read and match.

- 1 The Romans built straight roads -
- 2 There were up to 30
- 3 The Romans built strong walls
- 4 The Romans watched sports
- 5 People took food, flowers or money
- 6 The Romans used oil

- a to clean themselves.
- b public toilets in one room.
- c in an amphitheatre.
- d so they could travel around the country quickly.
- e to protect their towns.
- f to the temple as gifts for the gods.

#### 1 Read. Which place would you prefer to visit?

#### **Roman London**

**Price:** Free

Discover the largest Roman town in Britain. You can see part of the Roman wall that



protected the city, and go underground to see where gladiators fought in the Roman amphitheatre.

**Nearest train station:** Liverpool Street station

#### The Roman Baths

Opening hours:

9.30 - 17.00

Prices: Adult £15 Child £9.50



Where is it?

In Bath, in the west of England.

Why visit?

To explore the Roman Baths and see the temple to the goddess Minerva. You can wear Roman clothes and talk

to Roman characters!

•	D I	•		
2	Kead	aaain	and	answer.

6 What time do they open?

1 What can you see in Roman London?	You can see part of the Roman wall
•	and amphitheatre.
2 How can you get there?	
3 How much does it cost?	
4 Where are the Roman Baths?	
5 Why do people visit?	

3 Make a list of Roman places you can visit in your country.

My project about a Roman place in my country is



## All about me

Read and put a tick  $(\checkmark)$ , a question mark (?) or a cross (X).

I talked about how the Romans used different places and I compared Roman times to now.

I researched information to make a leaflet about a Roman place in my country.

I wrote my information on the leaflet.

I helped to create an attractive leaflet.