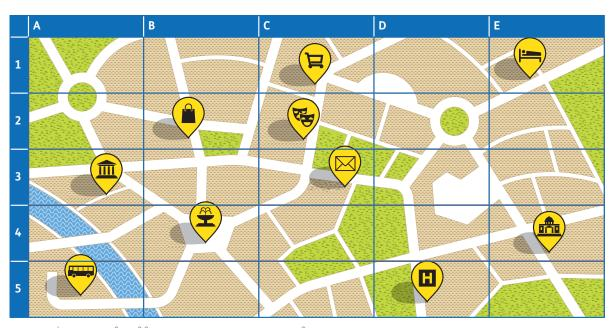


Getting around town

1 Look and find the places on the map. Use the co-ordinates and write.

bus station shopping centre hospital museum theatre square supermarket hotel post office town hall



- 1 E4 town hall
- 4 E1 <u>h</u>
- 7 A3 <u>m</u>

- 2 A5 <u></u>
- 5 B4 <u>SQ</u>
- 8 D5 ______ 9 B2 _____

- 3 C3 <u>p</u>
- 6 C1 <u>su</u>
- 10 C2 _____

- 2 Look at Activity 1. Read and circle.
 - 1 The **hospital** / **square** is near the town hall.
 - 2 The **post office** / **theatre** is opposite the supermarket.
- 3 The hotel / bus station is next to the river.
- 4 The **museum / town hall** is near the shopping centre.
- 3 Write 3 sentences about places in your town or city.



1	1)0.00 Listen and write T (true) or F (false). Corre	ect the false sentences.	SCHOOL	
	1 There weren't any hotels, but there was a po	ost office.		
	2 There was a bridge, but there weren't any so	quares		HIDWA
	3 There was a museum, but there weren't any	sports centres		
	4 There weren't any supermarkets and there v	vasn't a school	SUPERMARKET	
	5 There was a library and a bus station.			SUPERMARKET
[1	There a bridge, but there	two squares.	POSTOFFIN	
1	There two supermarkets and there	a school.		
2	Look at the pictures of Georgetown and Oldbrid	ae in 1984. Read and ti	, ck √.	
_	Georgetown		pridge	
		TOTAL STATE OF THE		
		Alone in Cartie	POST OF FICE	
		G	eorgetown	Oldbridge
	1 There was a theatre, but there wasn't a mus	eum.	\checkmark	
	2 There were some hotels, but there wasn't a	hospital.		
	3 There weren't any supermarkets, but there v	vas a town hall.		
	4 There was a post office and there was a sho	pping centre.		
	5 There wasn't a shopping centre, but there w	ere two supermarkets.		
	6 There weren't any hotels, but there was a th	eatre.		
3	Look at Activity 2. Read and complete.			
	hospital supermarkets hotels museum			
	1 In Georgetown, there wasn't a	3 In Georgetown,	there was a	
	museum .		•	
	2 In Oldbridge, there weren't any	4 In Oldbridge, th	ere were som	е

1 Look at the town. Complete the sentences with was, wasn't, were or weren't.




- 1 X There <u>wasn't</u> a shopping centre in Denton.
- 2

 There _____ a theatre in Denton.
- 3 X There _____ any hotels in Denton.
- 4 🗸 There ______ some shops in Denton.
- 5

 There _____ a bus station in Denton.
- 6 X There _____ a square in Denton.
- 2 Draw a picture of a town in the past. Show your friend.





3 Use the words to make sentences about your town from Activity 2.

bus station shopping centre hospital museum theatre square supermarket café park post office town hall

1	here was a	

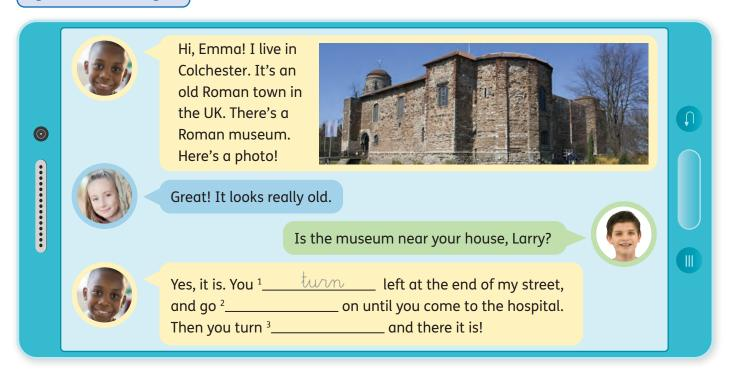
3 There were some	
-------------------	--

4	There weren't an	/
_	THERE WEIGHT LAIT	/

Famous buildings

1 Read and complete the directions.

right turn straight



2 Read and circle.

A: Excuse me, can you tell me the way to the hospital /supermarket, please?

B: Yes, of course! Turn 2 left / right and then go 3 right / straight on.

Go past the 4 swimming pool / post office and turn 5 left / right.

The supermarket is on your feleft / right.

3 Read and complete.

A: Excuse me, can you tell me the way to the

1 bus station, please?

B: Yes, of course! Turn

2 and go past the

3 and

go 5 on. The bus station is on your left.

Language in action!

Giving directions

Excuse me, can you tell me the way to Buckingham Palace?

Yes, of course! Turn right. Go straight on. Go past the hotel and turn left. The palace is on your left.

Thank you.



The destruction of Pompeii

1 Read and circle to complete Alfie and Jack's review of the story.

The destruction of Pompeii is a historical story based on facts. Pompeii was near a volcano called Vesuvius. One day, Lucius and Olivia were in the market and they were happy bored. But then there was smoke from Vesuvius and they were scared / excited. The children were lost and very



³ friendly / worried.

I like this story. My favourite character is Max. My favourite part is when Max shows the children how to escape.

I was 4 bored / excited – I like the drama!



I think this historical story is fantastic. My favourite part is when the children visit the market together. Lucius' dog is called Max. He's very ⁵ **friendly / scared**.



2	What do you think abo	out the story?	Tick ✓ to complete	e you	review. Learn to learn
	I think this historical story	is OK .	good. gı	eat.	
	My favourite character is	Lucius.	Olivia. N	1ax. (
	My favourite part is when	the childre	n go to the marke	et.	Max helps the children.
	the smoke comes out of t	he volcano.	the childre	n fin	d their families.
3	Do you help animals? Circle	e Yes or No. I	Draw a picture of ų	you he	elping an animal.
	I'm friendly to animals.	Yes / No	Yes x 3 = great		
	I help animals in danger.	Yes / No	Yes x 2 = good		
	I look after animals.	Yes / No	Yes x 1 = OK		
	All abo	ut values			

1 (1)0.00 Listen and number the pictures.







2 Complete the sentences with was, wasn't, were or weren't.

	+	•
I / He / She / It	was	wasn't
You / We / They	were	weren't

- 1 Lucius 😶 _____ eleven years old and Olivia 🕁 _____ his best friend.
- 2 The people in the streets 😑 _____ happy. They 😷 _____ very worried.
- 3 Lucius and Olivia 🕒 _____ lost and very scared.
- 4 The children 🕒 _____ excited to see Max the dog.
- 5 The children 🕒 _____ scared any more, but Pompeii 🕒 _____ safe.
- 3 Complete the sentences with was, wasn't, were or weren't.



She <u>wasnt</u> excited.
She <u>was</u> worried.



He ______ bored. He _____ happy.



They _____ worried.
They _____ happy.



They _____ scared.
They ____ bored.



He _____ worried.
He _____ excited.



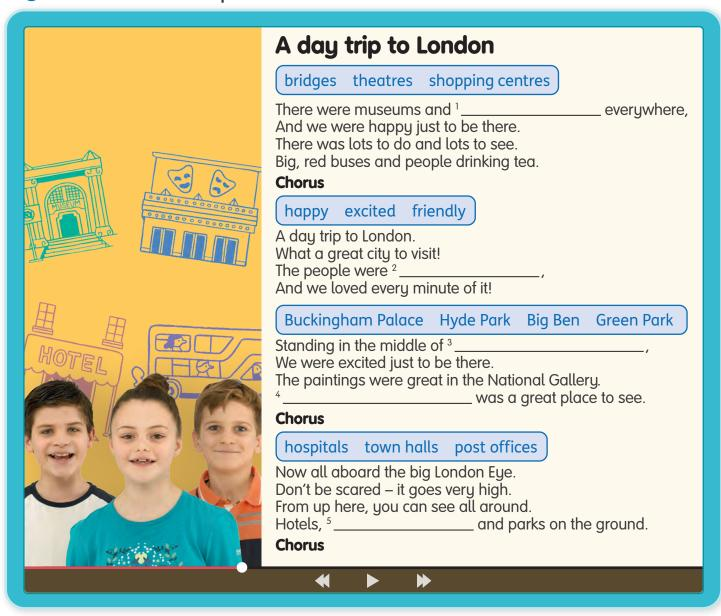
Let's recap and speak





Lesson 7 Integrated skills & Communication

1 (1)0.00 Listen. Read and complete to make new verses.



2 $\textcircled{0}_{0.00}$ Listen to the tongue twister and underline the $/\Theta/$ sounds and circle the $/\eth/$ sounds.

My father was thirty.

My mother was thirsty.

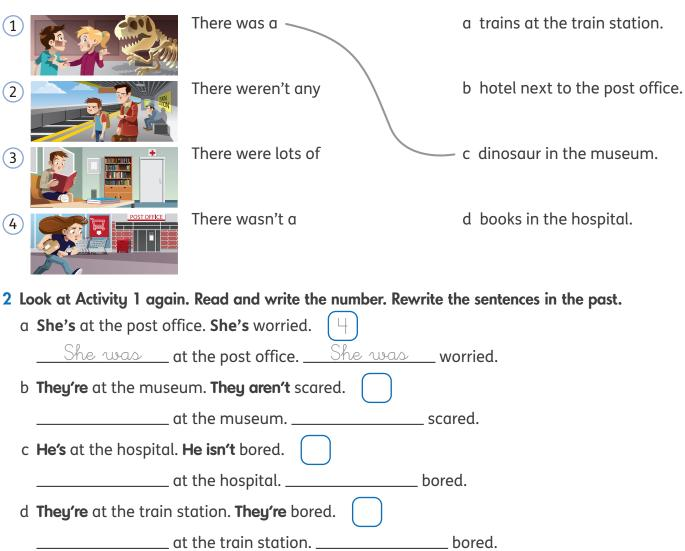
And **th**ere was a party

At three-thirty on Thursday.

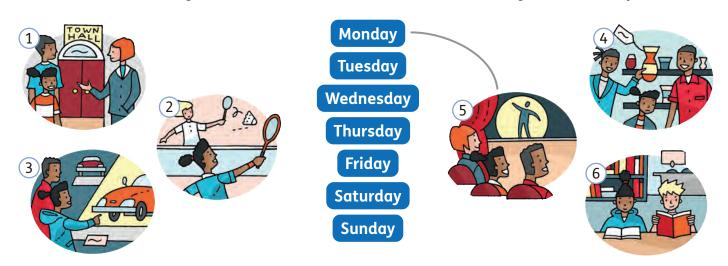
3 (Natch. 10)0.00 Sing karaoke.



1 Match to make sentences.



3 (1)0.00 Where was Vicky last week? Listen and draw a line from the day to the correct picture.





1 Think of the places in your town or city now and in the past. Complete the mind map.

museum square town hall hospital supermarket post office shopping centre hotel bus station theatre bridge train station



2 Read the project checklist and tick ✓ for you. Learn to learn

Project checklist	Jack	Me
 Find out about places in my town or city: what was there in the past and what is there today? Use the internet or library. Talk to family and friends. 	√	
2 Find photos of the old buildings and take photos of the new buildings.	√	
3 Do my research.	1	
4 Write a History report using my research.	√	

3 Research and answer the questions.

You can do your research on the internet or ask your family and friends.



- 1 What's your town called? _____
- 2 What new buildings are there in your town? _____
- 3 What old buildings are there in your town? _____
- 4 Where is the town hall today? _____
- 5 Where was the town hall ten years ago? _____
- 4 Read the tips.

Spelling tip

Be careful with words such as theat**re**, shopping cent**re** and sports cent**re**. They end in 're'.

Grammar tip

Now: there is / gre

The past: there was / were

5 Write your project, using the order of the questions in Activity 3 to help you.

Title:	
Author:	
My town is called	
The new buildings in my town are	
The old buildings in my town are	
Today the town hall is	
Ten years ago, the town hall was	

- 6 Check your work with your friend. Learn to learn
 - 1 Is your project well-organized?
 - 2 Is the punctuation correct?
 - 3 Is the grammar correct?
 - 4 Is the spelling correct?
 - 5 Are the facts correct?
- Think Read, tick
 ✓ and colour.

7 Present your project.



In Unit 3 I can	In	Unit	2 T	can
-----------------	----	------	-----	-----

- 1 say and write places in a town or city.
- 5 give and understand directions.

- 2 talk about places in the past.
- 6 pronounce the $/\theta$ / and $/\delta$ / sounds.



- 3 use the past simple of to be.

- 4 read and understand a historical story.
- 7 write about places in my town.

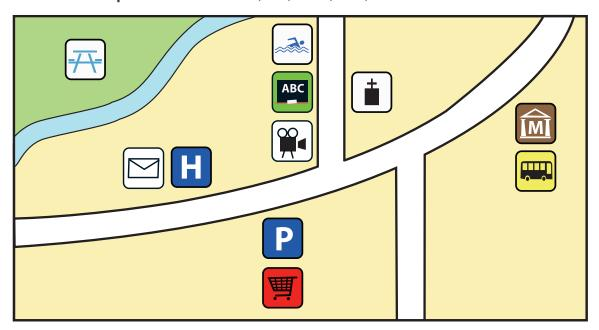
My effort in Unit 3: **OK good great great**

1 Complete the key.

bus station post office school church car park picnic area museum supermarket swimming pool cinema hospital

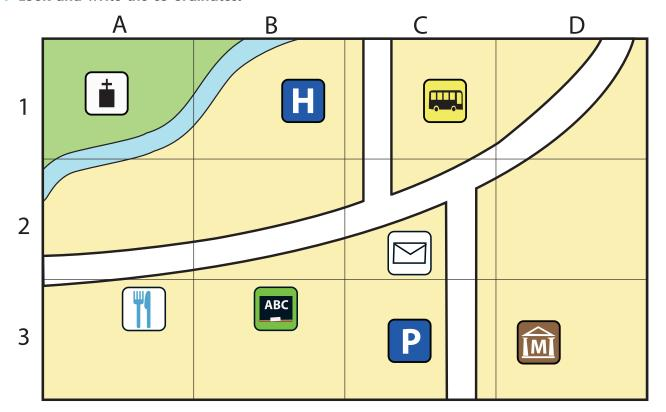


2 Look at the map. Read and write T (true) or F (false).



- 1 The bus station is behind the museum.
- 2 The swimming pool is opposite the cinema. ____
- 3 The car park is in front of the supermarket.
- 4 The post office is next to the hospital.
- 5 The church is near the picnic area.

1 Look and write the co-ordinates.



- 1 Where's the church?
- A1
- 2 Where's the bus station?
- 3 Where's the car park? _____
- 4 Where's the museum?

- 5 Where's the hospital?
- 6 Where's the restaurant?
- 7 Where's the school?
- 8 Where's the post office?



My project about maps

All about me

Read and put a tick (\checkmark) , a question mark (?) or a cross (X).

I can talk about places on a map and give directions.

I can research information for a map.

I can make a key and a map of my area.

I can make a useful map.



Notes	



Notes	