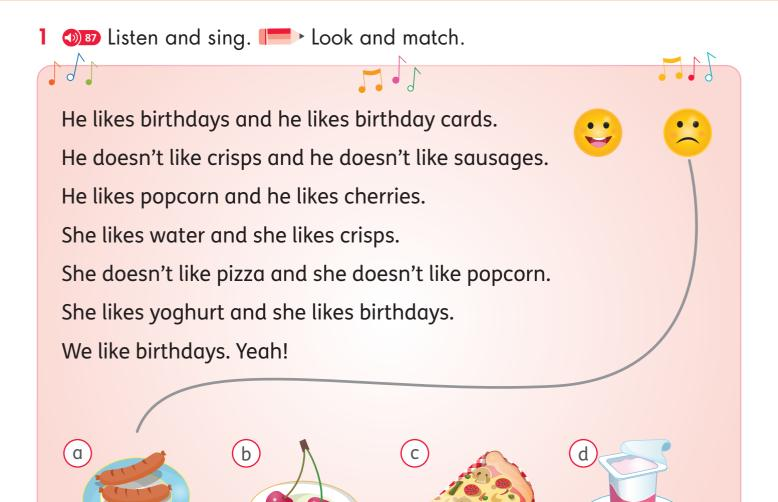


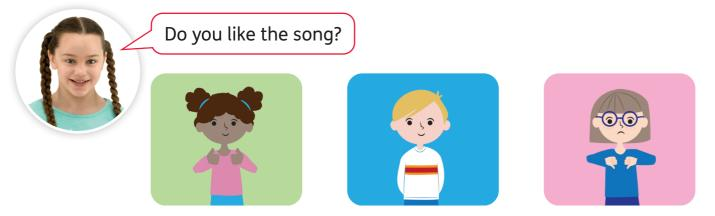
## Look and write. 2 Circle the food you like.

Lesson 1 Vocabulary









E	· · · · ·	~~~~	Draw party food.	Lesson 3 Grammar & Communication
1 Match and write.				
cherries	crisps pizza	рорсо	rn <del>sausages</del>	
	<b>~</b>		(a) She likes	
	2		b He doesn't like	
	4		C He likes <u>sausa</u>	jes
5			d She	
			e He	
2 Draw 2 foods for each child. 3 Here Write.				
			He <u>likes</u> He	
	• • • •		She <u>doesn't like</u> She	
40 Draw	r party food at the top of	f the page. Te	I like crisps.	

## A birthday party in the UK

Lesson 4 Culture

- 1 ⊫→ Look, read and number.
- 2 Im→ Tick ✓ the things you do on your birthday.



Write about your friends. Nick likes birthday cake.

Lesson 6 Vocabulary, Grammar & Communication a pot <del>mushrooms</del> onions potatoes Look and write. 2 3 100m 2 Draw 2 things from Activity 1 in the bag. 3 How Write and circle. Have you got onions? 1 Yes, I have. / No, I haven't. 2 mushrooms? Yes, I have. / No, I haven't. \_\_\_\_\_ a pot? 3) Yes, I have. / No, I haven't. \_\_\_\_\_ potatoes? 4

Yes, I have. / No, I haven't.

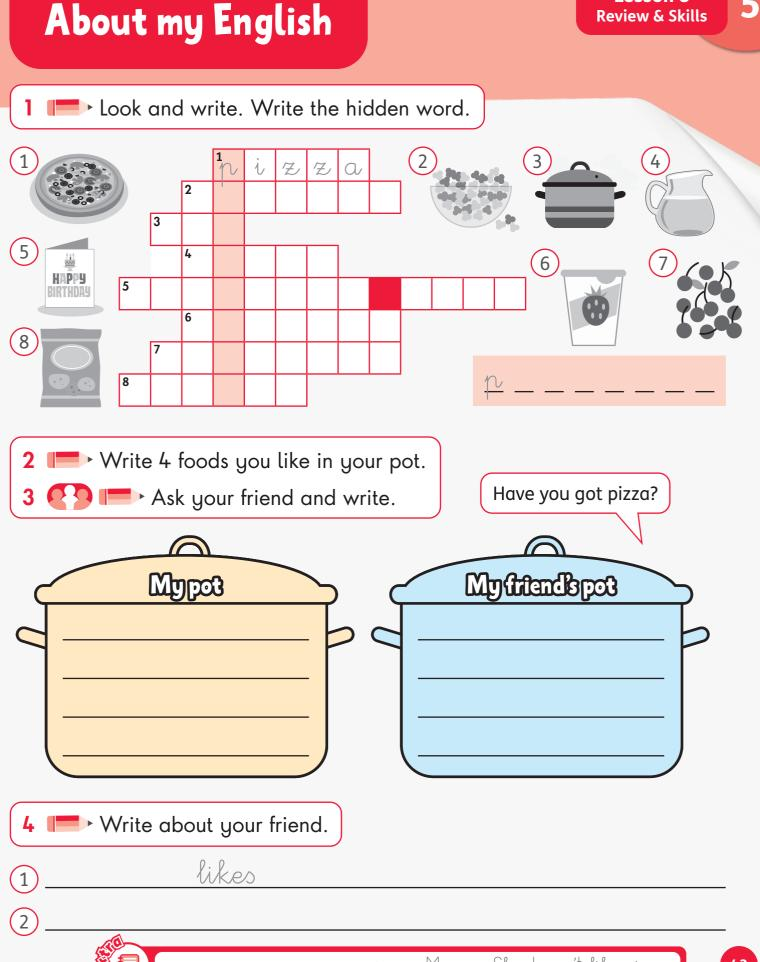
Ask your friend the questions from Activity 3. Imposed Write their answers. 1 3 2





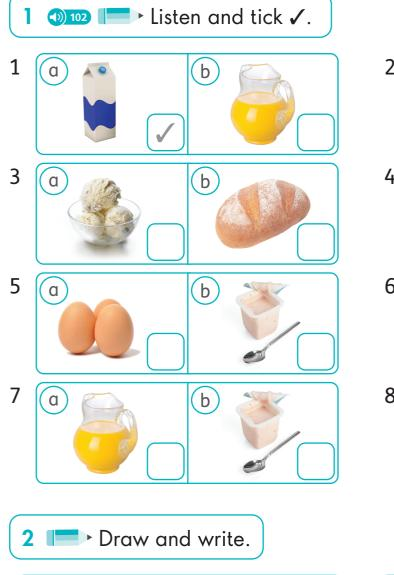


1




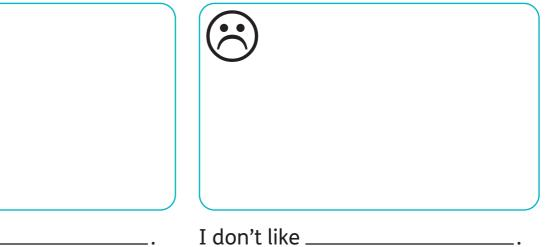
Lesson 8

Lesson 1 Vocabulary & Communication



Our food





I like \_\_\_\_

Riabout Norld

