


1 Look and complete.



- 2 g\_rd\_n\_g
   6 \_\_y\_n\_ the t\_l\_

   3 p\_in\_ng
   7 \_\_sh\_g u\_


   4 \_\_w\_e\_i\_\_
   8 \_\_ry\_\_\_ p
- **2** Look and write the questions. Find the people in Activity 1 and write their answers.

	Are you <u>laying</u> the table ?	Yes, I am.	>
2	Are you?	No, I'm not. I'm	
3	?		
	?		>

4

		Jekt onig.		
1	The street party song 🎵	21.5		
	1 Is she <sup>1</sup> <u>weeping</u> ? Yes, she is.	2		
	Is she cooking? No, she isn't.			4
	Is she <sup>2</sup> ? Yes, she is.			
	Is she gardening? No, she isn't.			
	<b>Chorus</b> Our street party's in two hours	5!		
	He's <sup>3</sup>	She's <sup>4</sup>		<u> </u>
	Friends and neighbours in the	sun. We're helping an	d having fun!	
	2 Is he <sup>5</sup> ? Yes, he is.	6	4	and the second s
	Is he drying up? No, he isn't.	5	. 😤	-
	Is he <sup>6</sup> ? Yes, he is.		Fin V	
	Is he painting? No, he isn't.			
2 Cho	pose activities and circle to write you	ur own verse. ()) 97 S	Sing karaoke. 🎵	1
I	s he / she	? Yes, <b>he</b> / <b>she</b> is.		*
I	s he / she	? No, <b>he</b> / <b>she</b> isn't.		
I	s he / she	? Yes, <b>he</b> / <b>she</b> is.		
I	s <b>he / she</b>	? No, <b>he</b> / <b>she</b> isn't.		
3 🎯 1	Think What do you think of the song	g? Colour and comp	lete. Learn to lear	'n
I	think the song is <b>OK 🖒 good 🏠</b>	great	3	
Ι	give it thumb(s) up.			
				41


#### 1 (1) Listen and number.



**2** Look at the pictures in Activity 1. Write questions and answers.

A (laying / table) Is he laying the table?	<u>No, he isn't.</u>
B (cooking)	
C (painting)	
D (sweeping)	
E (washing up)	
F (gardening)	

**3** Look and complete the questions and answers. Ask and answer with your friend.



## 1 (1) Listen and match.

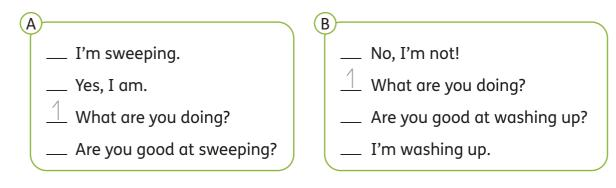


2 **Review** Look at the pictures in Activity 1. Write.

climbing a tree collecting the eggs <del>cooking breakfast</del> going to school watering the vegetables

1 It's six o'clock. She's cooking breakfast.

#### **3** Order the dialogues. **(D)** Listen and check.







1 Read the story again. Complete.

hard-working lazy <del>strong </del>untidy



2 Think What do you think about the story? Colour and complete. Learn to learn



**3** Read, think and give yourself marks out of 10. Answer the question.



I work hard at my school work.	/ 10
I work hard at my homework.	/ 10
I work hard at sport.	/ 10
I work hard at music.	/ 10

Do you work hard to achieve your goals?

## 1 What does Mulan want to do? 100 Listen and tick $\checkmark$ or cross $\checkmark$ .



# 2 Look at the pictures in Activity 1. Write. <sup>(1)</sup> Listen again and check.

dinner the f	lowers a horse kung fu <del>a tree</del>
1 (climb)	She wants to <u>climb a tree</u> .
2 (cook)	She doesn't want to
3 (ride)	
4 (do)	
5 (water)	
3 Write about a	friend. What does he / she want to do tonight?
•	wants to
•	doesn't want to
•	

#### 1 Order the questions and write answers.

<ol> <li>you at Are ? sweeping good <u>Are you good at sweeping?</u></li> <li>cooking good you Are at ?</li> <li>at ? milkshakes you good m</li> </ol>	
2 Read the messenger chat and answer. Is Lily washing up? If, Lily. What are you doing? Hi, Ash. I'm helping my dad. I'm in the kitchen. Are you cooking? No, I'm not. I'm washing up. Is Charlie washing up, too? No, he isn't. He's sweeping. But he wants to watch TV!	3 Make a messenger chat. Draw and write.         Hi,         What are you doing?         Hi, I'm         Are you?         Is?        ?        ?

4 Circle the  $/1\eta$  sounds in blue and the /n sounds in red.

**113** Listen, check and repeat.




## 1 Look and complete. Draw and complete.

1	Is she <u>sweeping</u> ?		
	Yes, she		
	What does she want to do?		
	She doesn't want to sweep		
	Shevants to paint		
2	Is he pizza?		
	Yes, he		
	What does he want to do?		
	He doesn't		
	Не		
3	drying up?		
	No, he He's		
	What does he want to do?		
	Не		
4	Is?		
	What does he / she want to do?		

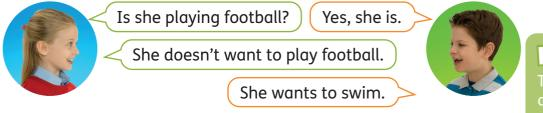









# 2 Talk about your picture in Activity 1.



# Lily's tip

To suggest another activity to a friend, you can say I'd <u>prefer to ...</u>

## 1 Look at Lily's project plan. Read and complete. (1)116 Listen and check.



 Who is this? Who is she?

 She's \_\_\_\_\_\_\_\_\_. Now listen to me!

 She doesn't want to be lazy.

 One, two, three.

 She wants to be \_\_\_\_\_\_\_.

 This is who she wants to be!

 She doesn't want to be \_\_\_\_\_\_.

 Can you see?

 She wants to be \_\_\_\_\_\_.

 This is who she wants to be!

#### 2 Choose a character. Plan and write.

✓	lazy hard-working polite rude weak strong tidy untidy friendly intelligent funny lively
	Who is this? Who is?
	Now listen to me!
	doesn't want to be
	One, two, three.
	wants to be
	This is who wants to be!
×	doesn't want to be
	Can you see?
	wants to be
××	This is who wants to be!



