

1 How well do you know Layla, Marc and Harry? Remember and write the names.

Marc Layla	Harry
1	_ bought new headphones over the summer.
2	went to a music festival over the summer.
3	_ 's aunt and uncle live near the beach.
4	_ 's dad is really good at climbing.
5	_ loves sailing.
6	_ enjoys playing the guitar.

2 Write about people you know.

1 (kind)	is the kindest person I know.
2 (funny)	
3 (interesting)	
4 (confident)	
5 (happy)	
6 (cool)	

3 Look and write.









He's good at skateboarding. He wants She's_

She's _____ dancing.
She _____ singing.











1 Find and write the countries.







3	(b)

U	E	(M	0	R	0	С	С	0)	Н	D
Т	G	U	S	G	w	Т	D	A	I	Y
D	V	I	D	R	Р	O	L	A	N	D
L	R	A	0	c	E	X	Т	С	R	F
F	D	С	I	D	c	М	Т	н	0	R
S	w	н	т	z	U	R	н	D	c	Α
I	F	I	R	н	S	С	E	S	С	N
D	G	N	В	L	w	Α	U	V	L	c
В	V	Α	L	R	I	P	S	N	C	E
Z	A	Т	Н	E	U	K	A	E	S	W







2 Look at the children in Activity 1. Write sentences.

1	He's	Moroccan	

2 She's ______.

3 _____



5 _____

3 Read about Jayden. Talk about you.

Hi! I'm Jayden. I'm eleven years old. I'm from the UK. I live in London with my mum and two sisters. We've got a dog called Scruff. I love music and art. I'm good at painting! What about you?



4 Read and match. Colour for you.

- 1 Connect
- 2 Take part
- 3 Take notice
- 4 Keep learning
- 5 Care

- a I learn how to do new things.
- b I am kind to other people.
- c I spend time with my friends.
- d I join in with activities.
- e I think about how things make me feel.











4 Our environment

Look. Find and write the words.







2 swap _____




3 reuse ___



4



5 turn off _____



6 waste _



8 pick up _



10 _____





9 _____ plastic

2 Write words and phrases from Activity 1.

- 1 We use this to make books. _____
- 2 Do this to make your town cleaner. _____
- 3 Do this to save energy. _____
- 4 This is what we throw away in the bin. _____
- 5 Do this to make new bottles.
- 6 We use this to make cars and bikes. ___

3 Answer for you. Use the words in the box and ideas from Activity 1. 🗹

always often sometimes never

- 1 What do you do at home to help the environment?
- 2 What do you do at school to help the environment?
- 3 What do you do in your neighbourhood to help the environment?



I always print on both sides of the paper.



Open Up extra Cover the words in Activity 1.
Test yourself or a partner.

Write the three things that you think are most important for everyone to do to help the planet.

1 • 83 Listen and match.

- 1 Jack is putting a dirty bottle
- 2 You should wash glass bottles
- 3 You shouldn't put paper
- 4 You should put card
- 5 Jack's toothbrush
- 6 Alesha's toothbrush


- a is made of wood.
- b in the recycling bin.
- c is made of plastic.
- d in the black recycling bin.
- e before you recycle them.
- f in the blue recycling bin.



2 Look and write *should* or *shouldn't*.

Look after our planet!





- 1 You _____ waste water.
- 2 You _____ reuse glass.
- 3 You _____ drop litter.
- 4 You _____ pick up litter.

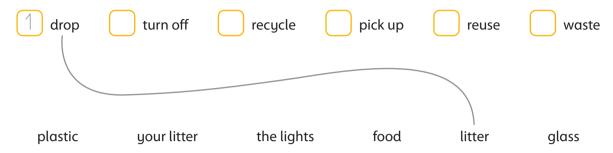
- 5 You _____ turn off lights.
- 6 You _____ waste food.
- **7** You _____ recycle plastic and glass.
- 8 You _____ use lots of plastic.

3 Write sentences with should or shouldn't.

- 1 I often buy plastic bottles of water. (reuse) You should reuse your plastic bottles.
- 2 I buy lots of new clothes. (swap)
- 3 I often put food in the bin. (waste)
- 4 I sometimes put metal things in the bin. (recycle)
- 5 I buy a lot of plastic things. (use)
- 6 I often have long showers. (waste)



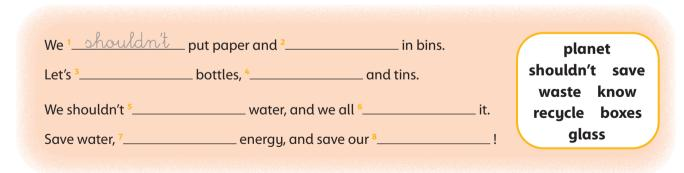
1 Read and match. ■ 87 Listen and number the phrases in the order you hear them.



2 Talk with your partner.



3 **♦** 88 Complete the new verses and sing.



4 Take turns to ask and answer about what you did last week to help the environment.

Did you reuse any glass last week?

Yes, I did. I used a jar for my paintbrushes. Did you recycle ...?

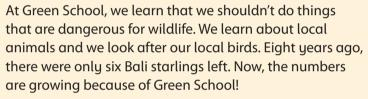


Green School

1 ◀ŷ 90 Listen and read. What do the photos show?

Hi! I'm Bayu and this is my amazing school – Green School in Bali, Indonesia. Green School is big and beautiful. It's made of bamboo. There is lots of bamboo in Indonesia and it grows very quickly! The school gets energy from the sun and from water. There aren't any walls, so there is lots of light from the sun.

We have lessons every day, and we work in the school garden, too. We learn how to grow food in the garden. I know a lot about growing vegetables now. I know that you should look after your garden and you should water your plants when it doesn't rain. We also learn how to cook with the food we grow. Last year, we grew tomatoes and vegetables to make pizza. At the end of the year, we had a great pizza party!







2 Read again and write *True* or *False*.

- 1 Bayu's school is made of wood.
- 2 They always turn on the lights in their classrooms. _____
- 3 The children don't waste the food they grow. _____
- 4 Bayu's class made pizza this year. _____
- 5 Green School helps birds like the Bali Starling.
- 6 There are only six Bali starlings in the world.

3 Think about your school or imagine a new school. Answer the questions.

- 1 How is your school special? _____
- 2 What unusual lessons do you have? _____
- ______
- 3 How does your school help the environment? _____
- 4 What are your favourite school activities?

4 Write about the school in your notes in Activity 3.



1 Remember the story. Complete.

make a wildlife area dig up the weeds cut the grass grow vegetables plant seeds feed the birds



1 Max and his friends dig up the weeds in the old park.



2 They want to _ ____ in the park.



3 Zac shows Suzy how to



4 A woman helps to _____



5 They leave some long grass to ______.



6 People _ in the new garden.

2 Correct the words in bol	\sim
/ Correct tile words in Doi	

- 1 Zak and Max want to make a **skatepark**. _____
- 2 They ask the town **children** to use the old park.
- 3 Zak and Max learn about **cooking**.
- 4 Suzy eats some carrot seeds.
- 5 The boys leave some long **rocks** for the wildlife.
- 6 Now there are **birds** in the pond. _____



3 Think of a way for your school to help local wildlife. Write about your idea.

I think we should _____ It's a good way to help _____ It's a good idea because _____

1 Remember the story. Read and match.

- 1 Max can't go to the skatepark because
- 2 The boys have to ask the town leaders
- 3 The boys have to learn
- 4 They have to dig up the weeds
- 5 They have to plant some seeds
- 6 They don't have to cut

- a before they can grow vegetables.
- b in small pots.
- c all of the grass.
- d he has to be with Suzy.
- e about gardening.
- f to use the old park.



2 • 95 Listen and circle the correct words.

- 1 Ruby has to doesn't have to work in the garden today.
- 2 Ruby and her dad have to don't have to dig up the weeds.
- 3 Ruby has to doesn't have to wear gloves to work in the garden.
- 4 Ruby and her dad have to don't have to cut the grass.
- 5 Ruby's dad has to doesn't have to plant some seeds today.
- 6 Ruby and her dad **have to** don't have to make some holes.

3 Look and write sentences.

- 4 Guess what your partner has to do after school today. Ask and answer.

Do you have to feed a cat?

No, I don't. We haven't got a cat!



Listening tip

Try to predict possible answers before you listen. Then listen and see whether your ideas were correct.

- 1 The children are going to
- 2 Lisa has got enough
- 3 There is too much
- 4 The children have got enough
- 5 There aren't enough
- 6 The town leaders should put



- a people to help them.
- b bins in the park.
- c recycling bins in the park.
- d clean up the park.
- e bags for everyone.
- f work for four people.
- 2 Read the school blog. How is the school celebrating Earth Day?

Woodland School Blog

As you know, Earth Day is on 22nd April, and our school is nearly ready!

On Earth Day, we're going to plant trees in our local forest. We've got enough trees for every student to plant one tree. Please remember to bring boots and gloves to school on Earth Day!

We've got enough posters to decorate the school building for Earth Day, but we haven't got enough signs to tell people to turn off lights and turn off taps when they aren't using them. We all waste too much energy and water, so we should remember to be more careful.

We also need more food for our Earth Day picnic in the playground. We've got enough cakes (and we've probably got too many biscuits! :), but we haven't got enough sandwiches! Please contact Mrs Morris if you can bring in sandwiches for the picnic. Remember, all food should be on reusable plates. We don't want to leave any litter!

Have a great Earth Day, everyone!

Reading tip

Before reading: think about what kind of text is it, who wrote it and who they wrote it for.

3 Read again and circle the correct answers.

- 1 The students need to bring
 - a gloves
- **b** posters
- **c** trees
- 2 The school wants more
 - posters
- **b** signs
- energy
- 3 The students need to stop wasting
 - water
- b food
- c lights

- 4 The picnic will be in the school
 - a building
- **b** playground
- c forest
- 5 The school needs more
 - a cakes
- **b** biscuits
- sandwiches
- 6 The school doesn't want to have any ... at the end.
 - a rubbish
- b food
- c plates

_Ny Learnina







Can you do these things yet? Think of ways to practise.

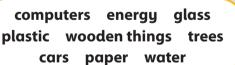


What things do you have to do at school?

wear a uniform tidy the classroom sit quietly listen to the teacher put rubbish in the bin turn our phones off clean the board

> We have to listen to the teacher. We don't have to ...

Write sentences about helping the environment with should or shouldn't.



We should turn off computers at the end of each lesson!

Choose an extra challenge for you!

Write five rules for a beach, park or library. Use should, shouldn't, have to or don't have to. Write an online post inviting people to a community event you are organizing.

Your friend wants to help the planet. Write a message to your friend with some ideas.



1 Read the flyer. Why did the writer write this flyer?

COMMUNITY CONCERT

- 25th June

We are planning a Community Concert in the park and we need your help!
Can you sing or play an instrument?
We need people to perform at the concert!

We have to sell tickets for the concert. Can you help?



COMMUNITY CONCERT



Can you cook? We need people to make food for the stalls!

You don't have to be a singer or a chef! You can help in lots of other ways!

We have to clean up after the concert. We need you!

We have to decorate the park for the concert. Come and join in!

Email us at communityconcert@coolmail.com for more details!

- 2 Read again and answer the questions. 🗹
 - 1 What kind of people does the writer need to find?
 - 2 Who should reply to the flyer?
 - 3 Do you think a community concert is a good idea? Why? / Why not?
- 3 Look at Activity 1 and complete the notes.

Event	
Place	
Date	
People needed to	sing,
Contact information	

- 4 Read the flyer again.
 - 1 Circle the words used in the flyer.
 - can should need have to could
 - 2 Why do you think the writer uses short, simple sentences (e.g. We need you! Can you help?)?
- 5 What other community events can you think of?



6 Plan a community event. Make notes.

Event	
Place	
Date	
People needed to	
Contact information	

7 Use your notes to write a flyer.

Use the flyer on page 44 to help you. Don't forget to use short, simple sentences!



8 Read your draft or swap with a friend. Check.

Does it include all the information from Activity 6?
Does it include short, simple sentences and questions?
Does it include <i>need, can</i> and <i>have to</i> ?
Is the spelling and punctuation correct?

We use an exclamation mark at the end of a sentence to show strong feeling, such as excitement. We need you! Come and join us!

9 Write or type a final version of your flyer. Find photos or draw pictures to decorate it.