Unit 1 Jobs



- 1 Watch.
- 2 Point to the jobs.

engineer

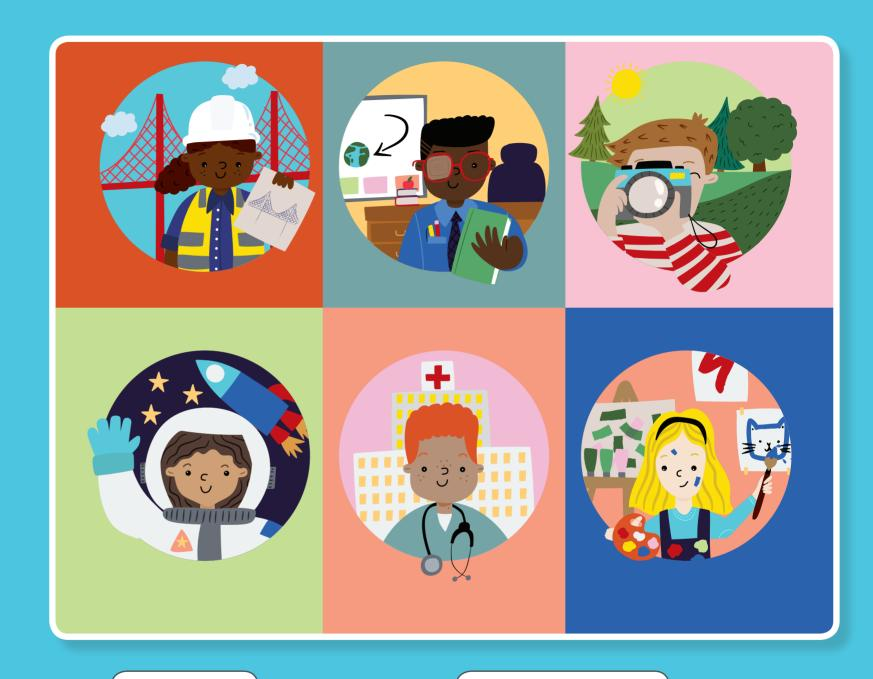
photographer (artist

astronaut

teacher

nurse

3 Play the Guess who game with a classmate.



Are you a girl?


Yes, I am.

Are you an astronaut?


No, I'm not.

Unit Jobs

4 What do you want to be? Draw yourself.



5 Talk with your classmate.



How can we create patterns?


We can use lines, dots and shapes to create different patterns.

1 Find and circle the details in the artwork.



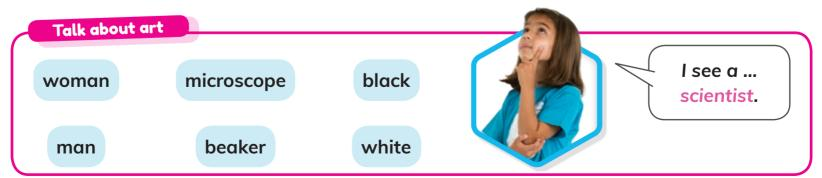







Peace Through Chemistry I, Roy Lichtenstein, 1970

2 Describe the illustration.

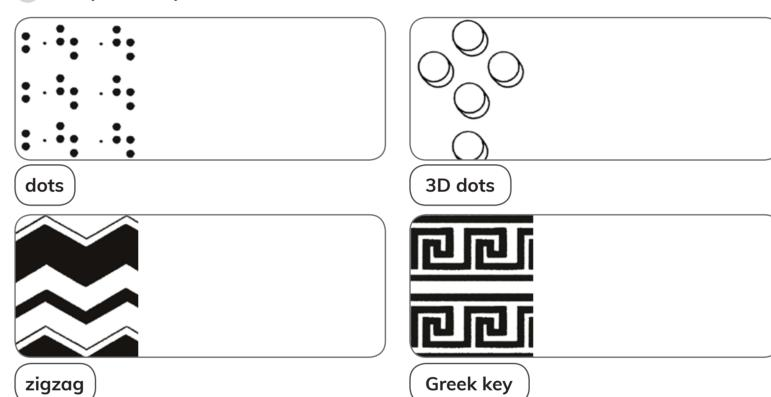


Create!

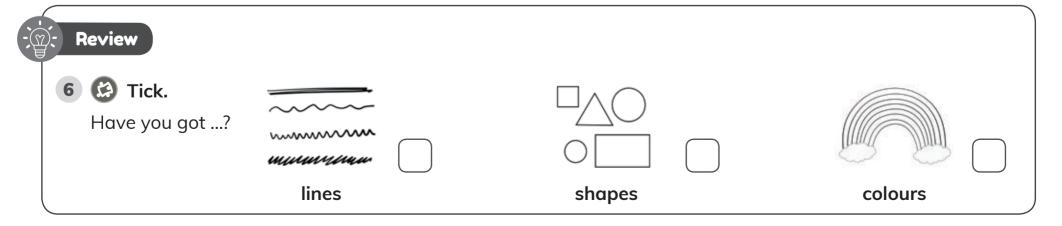
3 Watch.



4 Complete the patterns.



5 Make a Jobs book. Decorate the book with patterns.



How can we show sound and movement in comics?

In comics, we can show movement with motion lines and sound with sound effects.


1 (a) Look and match.






motion lines

sound effects




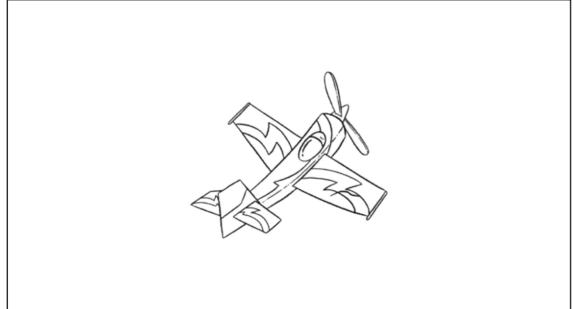




Create!

2 Complete the comic with motion lines and sound effects.





Be mindful

1 001 Listen to the sound effects.














Draw a sound effect to show how you feel.

What are shots in photography?

Shots are the space you see in a photo. You can take full shots, medium shots and close-up shots.

1 Look and colour the frames.









2 D Look and say.



This is a full shot.

This is a medium shot.

Create!

3 Draw the photos.



full shot



medium shot



close-up shot

Reflect

5 Read and colour the stars.

I can ...


I can ...

draw motion lines. \diamondsuit \diamondsuit \diamondsuit

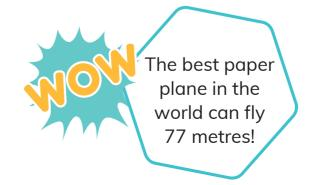
I can ...



Be a paper plane engineer







Imagine and create

