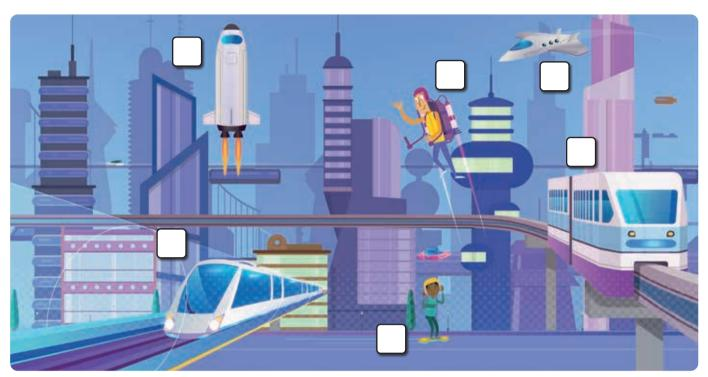
# 6 Future travel Lesson 1 Words

🔀 🤱 Read and write number the picture.



- **1** A monorail is a train. It travels high up in a city.
- **2** A jetpack is like a backpack. You wear it to fly.
- **3** A supersonic jet is a very fast plane.
- 4 A high-speed train is a very fast train.
- **5** A spaceship can take you to the moon.
- **6** A hoverboard is like a skateboard, but it hasn't got wheels.

#### 🔀 🙎 Complete.

	monorail	hoverboard	supersonic jet	jetpacks	high-speed train	spaceship
1	<b>l</b> When I'm	n 60, I'm going t	o visit another pla	net by	·	
2	2 I'd like to	go to school on	a	It's lil	ke a skateboard, but	better!
	3 We're goi	ng to wear		on our backs	and fly to the park.	
4	My mum	goes to work by	/	It's mu	uch faster than a nor	mal train.
	My dad us	ses the	It's	high up and	he can see all of the	e city.
6	<b>6</b> By		it only takes four h	nours to fly fi	rom London to Austr	alia!





## We can show you the **future!**

Do you love skateboarding? The	en come and test our amazing 1	! They're
<sup>2</sup> We know	how important it is to keep the air clean!	Learn about our
newest invention; the 3	doesn't travel on the road, bu	t in the sky! It's
4too, so you	ı can sleep when the car is moving. Our ne	ext project is to design
the longest 5	_ train – this high-speed train uses magne	ets to travel at 300 km/h.

#### 4 Complete the dialogues.



- 1 A: How would you like to travel to the park ?
  - **B:** I'd like to travel by \_\_\_\_\_





- **2 A:** How would you \_\_\_\_\_
  - **B:** I'd like \_\_\_\_\_\_.





- 8 A: \_\_\_\_\_
- B: \_\_\_\_\_



6	Lesson 2	Grammar
---	----------	---------

Read and circle the correct words.

In the future, there will be ...

1 no planes

- 2 trips to Mars
- 3 magnetic transport
- 4 self-driving cars
- 5 jetpacks for all adults

- 1 There will /won't be any supersonic jets.
- 2 Spaceships will / won't take us to other planets.
- **3** Transport will / won't be electric.
- 4 Cars will / won't have drivers.
- 5 Children will / won't use jetpacks.
- Read and complete with will or won't.

1	Children	to school by car. (not go)
2	There	_ hoverboards for students. (be)
3	More people	by high-speed train. (travel


- 4 A spaceship \_\_\_\_\_ to the sun, (not fly)
- 5 I \_\_\_\_\_ a magnetic car. (design)
- 6 My family an electric car next year. (have)
- What do you think? Tick ✓ or cross ✗. Write will or won't.

1		Children		study	at home.
---	--	----------	--	-------	----------

- It be colder.
- We \_\_\_\_\_ have hoverboards. 3
- People \_\_\_\_\_ travel to space on holiday.
- I \_\_\_\_\_ eat any meat. 5
- There \_\_\_\_\_ be more rainforests. 6







- Will Diu live in a flat?Will people travel by hoverboard?
- **3** Will Diu go on holiday to Mars?
- **4** Will robots bring you food in a café?
- **5** Will Diu's dad go to work by supersonic jet?
- **6** Will there be a monorail in the city?

### **5** Write the questions.

- **1** Where will you go on holiday? I'll go to the moon.
- 2 \_\_\_\_\_? I'
- **3** \_\_\_\_\_\_?
- 4 \_\_\_\_\_?
- 5 \_\_\_\_\_
- 6 \_\_\_\_\_
- I'll go with my robot friend!

Yes, she will.

- We'll travel <u>by spaceship</u>.
- My dad will take photos.
- We'll have a holiday every month!
- I'll take <u>my jetpack and hoverboard!</u>

#### 6 Answer the questions for you.

#### In 2050, in your city:

- 1 How will you travel to work?
- 2 When will you have free time?
- **3** Where will you live?
- **4** How will you visit other countries?
- **5** Where will you go on holiday?
- **6** Who will you go on holiday with?

#### Lesson 3 Words and Grammar

#### 🔂 💶 Look and circle the correct words.



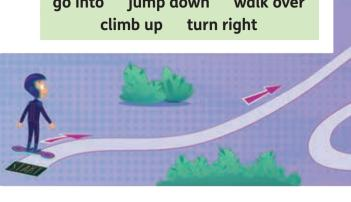
- **1** First, we'll go into / over the aquarium to see the jellyfish.
- 2 Then, we'll go right / straight ahead, past the National Museum.
- **3** We'll turn **left** / **right** at the beautiful town hall.
- **4** Next, we'll go **over** / **through** the Rainbow River bridge. It's a very old bridge.
- 5 Then, we'll walk through / up the old town. We can't drive.
- **6** Finally, we'll go up / down the old town tower to see the amazing views.

#### 😭 🙎 Complete the dialogues.

_	op.c.		. alatog	acs.					
(	down	up	into	over	straight ahead	through	left	right	
1	<b>A:</b> Ho	v do I	get to t	the gift s	shop, please?				
	<b>B:</b> Tur	า	left		. Then go			thos	se doors.
2	<b>A:</b> Ho\	v do I	get to t	the cine	ma, please?				
	<b>B:</b> Go				. Then turn			<b>&gt;</b> .	
	The	n go			fine shop	ping centre.	The cin	ema is d	on your left.
3	<b>A:</b> Ho	v do I	get to t	he swin	nming pool by jetp	ack, please?			
	<b>B:</b> Fly				↑ and go			those sk	yscrapers.
	The	n fly .			to the po	ark. The swin	mming p	ool is st	raight ahead

Look and write.

crawl through go straight ahead walk over go into jump down climb up turn right





- 2 Then .
- **3** At the wall . and then
- **4** Next, \_\_\_\_\_ the tunnel.
- **5** After that, \_\_\_\_\_ the muddy water.
- **6** Finally, \_\_\_\_\_ the pool!



Look and complete.

turn right crawl through run up fly down fly up go into fly over



#### Fire at the museum! 19th January 2072

There was a fire this morning at the museum. Firefighters arrived quickly using their new jetpacks. They 1\_\_\_\_ and <sup>2</sup>\_\_\_\_\_, out of the fire station.



Then they <sup>3</sup>\_\_\_\_\_ the city. One

firefighter <sup>4</sup>\_\_\_\_\_\_ to the ground.

The other firefighter <sup>5</sup>\_\_\_\_\_ the

window into the museum. Then the fire truck arrived and six firefighters 6\_\_\_\_\_

the stairs and <sup>7</sup>\_\_\_\_\_ the museum. We will have more on this story tomorrow.





## 6 Lesson 4 Story

- 🔀 🤱 Look at the pictures. What housework does Ronnie do?
- Read the story.

## Ronnie the robot

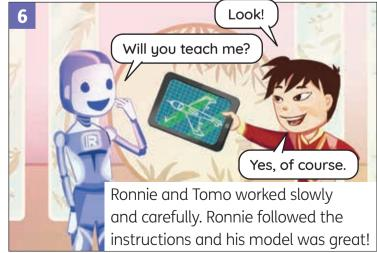












3	Read the story again. Number the sentences in order.
	a Tomo taught Ronnie to follow instructions.
	<b>b</b> Ronnie's model of a supersonic jet wasn't correct.
	c Ronnie didn't follow the directions.
	d Tomo got a new robot called Ronnie.
	e Ronnie made lunch quickly.
	f Tomo gave Ronnie directions to the shop.
4	Answer the questions.
	1 What does Tomo think Ronnie will do with him?
	2 Why does Ronnie make a mess in the kitchen?
	3 How do you get to the shop?
	Why doesn't Ronnie find the shop?
	5 Why does Tomo make a good model of a supersonic jet?
5	Complete for you.
	Circle or write. My favourite part of the story is when
	Ronnie makes lunch. Ronnie can't find the shop.
	Choose and write. careful fast funny kind messy proud
	I think Ronnie is α robot.
	I think Tomo is
	Rate the story.  I give this story stars.

- 🔀 🤱 Look at the picture. What kind of car is this?
- 🔀 🙎 Read. Will these cars make driving safer?

## Travelling in the FUELICE



- Good afternoon, everyone!
- Close your eyes for a minute. Think about the ways we will travel in 50 years. Travel will change in many ways. Today I will talk about one kind of future travel: self-driving cars.

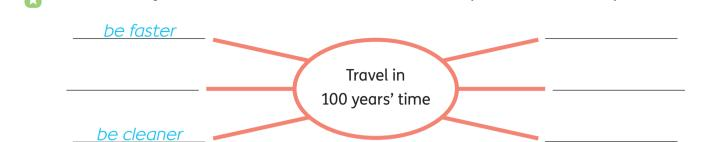
In 50 years, all cars will be self-driving cars. Self-driving cars will do three things.

- 1. Self-driving cars will make driving safer because computers will drive our cars for us.
  - 2. Self-driving cars will give us time to read or study in our cars.
  - 3. Self-driving cars will bring food and other items to our houses.
- I think that self-driving cars will make our city a safer and happier place! Thank you!
- Read again. Then answer the questions with a partner.
  - **1** What will drive our self-driving cars?
  - 2 What can people do in self-driving cars?
- Read. Then write the labels in 2.

#### How to write a speech

- **Greeting:** This sentence welcomes the people who are listening.
- Introduction: This begins the topic in an interesting way.
- Main Points: These numbered points explain the topic in a clear way.
- Conclusion: This part summarizes the speech and thanks the audience.





What do you think about travel in the future? Complete the mind map.

Circle the phrases you want to include in your speech.

**Greeting** Hello ... Good morning ... Good afternoon ...

**Introduction** Think about ... Imagine ... Today, I will talk about ...

**Conclusion** I think ... In conclusion, ... I imagine ...

🎇 7 Choose one way to travel. Write.

One kind of future travel is
Three predictions:
1
2
3

😭 8 Write a speech about one kind of future travel. Use your notes.

5	
7	
7	
7	
7	
7	
_	

#### 1 Find the word.

- **1** A <u>firefighter</u> puts out fires.
- **2** A \_\_\_\_\_ cuts people's hair.
- **4** A person who takes care of people is a \_\_\_\_\_\_.
- **4** A \_\_\_\_\_\_ brings food.
- **5** A librarian \_\_\_\_\_\_ books.
- **6** An architect \_\_\_\_\_ houses.
- **7** A baker uses \_\_\_\_\_\_.
- **8** A \_\_\_\_\_ makes the city better.

#### Complete the table.

bamboo raft spaceship water taxi jetpack high-speed train hoverboard monorail motorcycle taxi supersonic jet tuk-tuk

Air	Road	Track	Water
<u>hoverboard</u>			

3 Order the letters to find the verbs. Then look and complete the directions.

- **1** \_\_\_\_\_ fly over \_\_\_\_ (y f l)
- **2** \_\_\_\_\_ (o g)
- 3 \_\_\_\_\_ (u t n r)
- **4** \_\_\_\_\_ (l y f)
- 5 \_\_\_\_\_ (u n r)
- 6 \_\_\_\_\_ (u j p m)



Write the question	IS.								
1 Where were you	Where were you taking photos? I was taking photos at the aquarium.								
2	Emma <u>was playing football</u> .								
3	The students were listening to the mayor.								
4	(live / in a flat?) Yes, they were.								
5	(send message / her mum?) No, sh	ne wasn't.							
Complete. Use the	past continuous and the past simple.								
<b>1</b> When I	<u>arrived</u> (arrive), she <u>was making</u>	(make) lei	monade.						
<b>2</b> When they	(finish) their homework, we	(watch)	a drama						
<b>3</b> Max	(play) the piano when Dad	(c	call) him.						
<b>4</b> When we	(see) the sloth, it		_ (sleep).						
<b>5</b> I	(wash) the dishes when the mug		_ (break).						
<b>6</b> Liu	(do) a puzzle when her brother	(open)	the door.						
<ul><li>2 (how / travel?)</li><li>3 (who / go / to the</li></ul>	day in 2070?) Where will you go on holiday in 2010?  moon with?)								
<b>5</b> (why / go / to the	moon?)								
<b>a</b> My camera	<b>c</b> To see who lives there! <b>e</b> I	By spaceship							
<b>b</b> My family	<b>d</b> To the moon								
My progress a	nd effort 🥠								
Unit 5									
can talk about jobs in	my community.								
I can talk about what p	eople were doing when something happened.								

#### Unit 6

I can talk about transport and travelling in the future.

I can give directions using direction words.

My effort in Units 5 and 6: